#### BIOSECURITY SA PIRSA

# Biosecurity: Routine practices and in the face of an outbreak

#### Dr Celia Dickason

Senior Veterinarian – Biosecurity SA (PIRSA) March 2016







#### What is Biosecurity?

- set of measures
- designed to protect a property
- from the entry and spread of pests and diseases
- farm/property biosecurity is your responsibility,
- and that of every person visiting or working on your property



#### Biosecurity is a mindset!

#### VISITORS

## PLEASE RESPECT FARM BIOSECURITY

Please contact the manager before entering.



Do not enter property without prior approval. Keep to roadways and laneways.








http://www.farmbiosecurity.com.au/



- Consult your vet
- Confirm diagnosis
- Vaccinate TWICE!
- No specific treatment (consider supportive therapy)
- Maintain STRICT biosecurity





- Voluntary Lockdown at first sign of symptoms
- Isolate sick birds/loft and nurse/treat/handle/visit last!!
- All equipment -cleaned then disinfected
- Separate equipment for sick and healthy birds
- Clean and disinfect hands and footwear between lofts (<u>regular</u> change of footbath)
- No pets in lofts!
- No wild birds



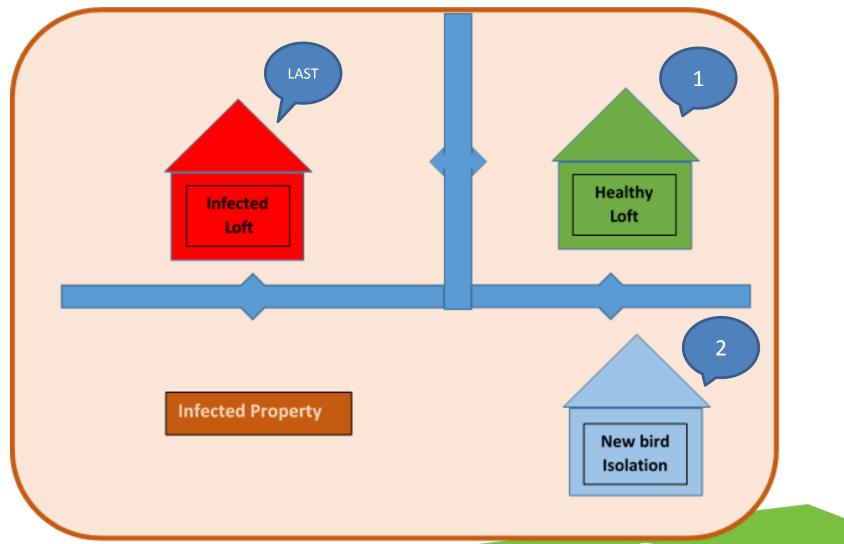
- Vehicles in contact with pigeon material- clean and disinfect
- People- clean clothes, shoes and hands when leaving property

Lockdown until 30days after last PMV1 death



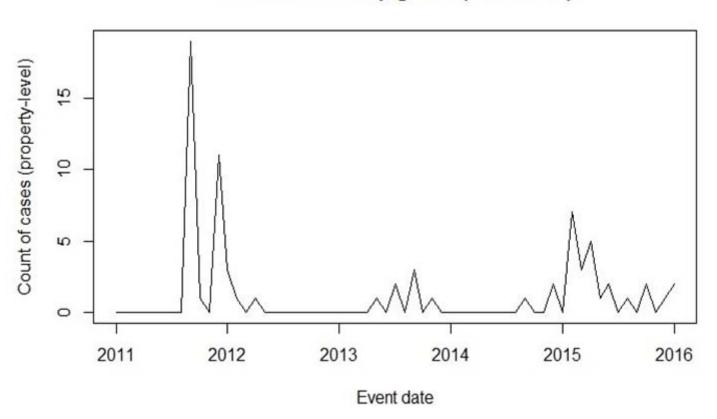
#### Biosecurity as normal management

- Keep your property safe from infection
- Isolate sick birds/loft and nurse/treat/handle/visit last!!
- New birds onto property- keep <u>separate</u> until
   21 days <u>after</u> introduction of <u>last</u> bird
- Routine vaccination program protects your birds!
- Keep wild birds away



#### PMV1 is on the rise in Victoria

#### PPMV1 cases in pigeons (2011-2016)



## Cleaning and sanitising

- Put birds in CLEAN holding cages
- Dry clean and scrape out <u>all</u> organic matter (use PPE)
- Virus lives in dropping and organic matter for a long time (~60d)
- Dispose of dead pigeons and waste in a biosecure manner, i.e. bury, commercial compost (e.g. Peat Soils)



## Cleaning and sanitising

- Wet Clean with detergent
- If still some organic matter, must be suitable detergent (kill virus and penetrate soils)
- Apply to ALL surfaces (walls, floors, ceilings, perches, etc)
- Chemetall –
   Foamclean S (foams well, virucidal)





### Cleaning and sanitising


- Rinse and then Sanitise
- Correct dilution rate
- Leave to dry (appropriate contact time)
- Use sanitizer with residual effect and one active in presence of organic matter
- Sanigard (a twin chain quaternary ammonium compound
- Contact Gary Bourne (Chemetall)
  - Mobile: 0434-561-247





### **Biosecurity is a mindset!**

Border security Flu – the sneeze





UK Swine Flu Ad - Catch It, Bin it, Kill It.mp4



